How to Give a Chalk Talk/Elevator Pitch

Jessica Sawyer, PhD Assistant Research Professor Director of Undergraduate Studies, Pharmacology Duke





Concise

Compelling



- Easily understood
- Avoid jargon
- Simple

Concise

- Brief: 30s to 1 min
- Focus on the most important points
- Don't get bogged down in the details

Compelling

- Make it relevant to your audience
- Make it interesting
- Know your audience!

What is my point?

Why does it matter?

Why does it matter?

Resource (only one) Videos stories images

What is my point?

An idea

you want

(only one)

to share

Steve Jobs Video

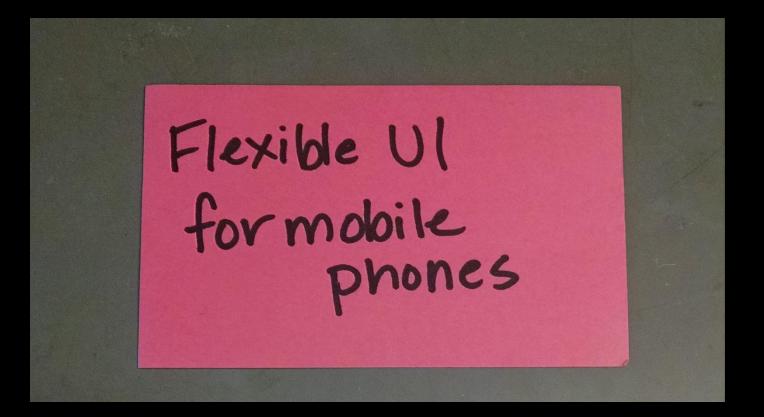


Revolutionary UI

Interplay of hardware and software

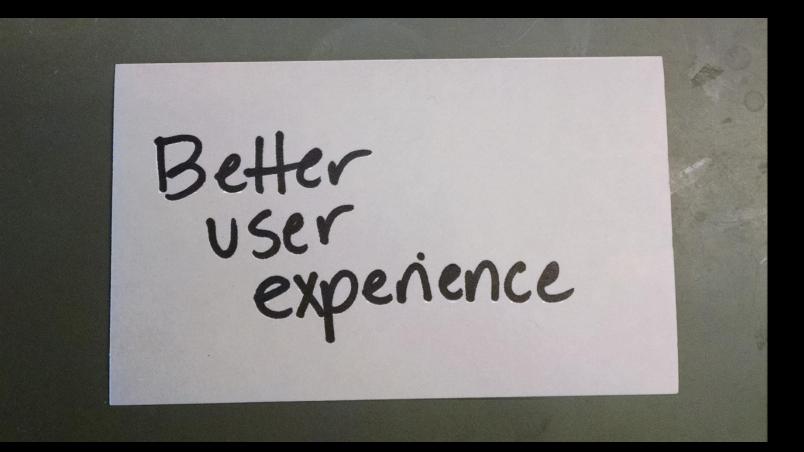
What is the point?

What is the point?



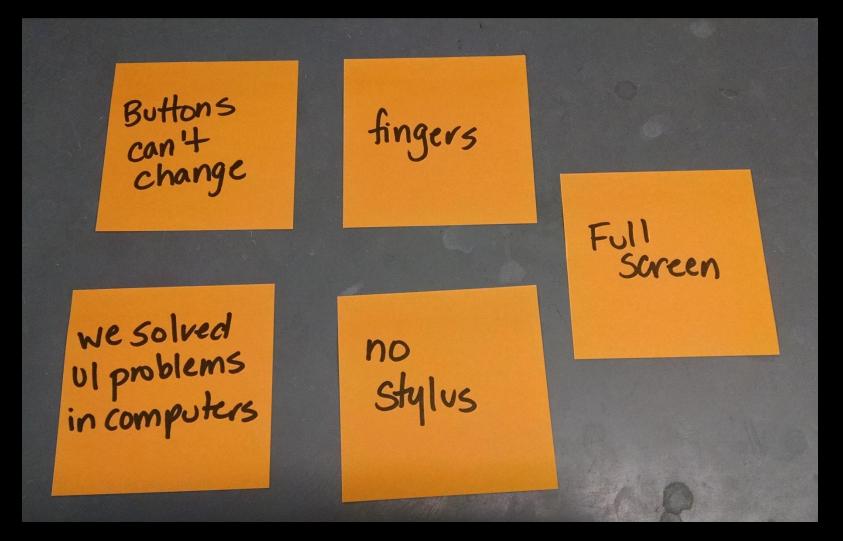
Why does it matter?

Why does it matter?



Main Ideas

Main Ideas



Resources to illustrate my ideas

Resources to illustrate my ideas

picture of Current mobile phones

picture of new iphone

picture of computer j mouse

picture of stylus then fingers

Keep visuals simple



On your two index cards write:

What is my point? Why does it matter?

Do not...

This is not an idea. Please do not write out what you will say on a slide as a script. Think about the main idea. Simple point. Not a thesis. Small ideas are easy to move around. Make a great stony hot a recitation of your results.

Let's practice!

10min 1min 1st person pitch 4min questions 1min 2nd person pitch 4min questions Switch!

How did your pitch change?